


BR14J-9 / BR16J-9 BR14JW-9 / BR16JW-9 / BR20JW-9 / BR25JW-9

ELECTRIC REACH TRUCK

1.4 to 2.5 tonne capacity



Features overview

Keeping you happy is our main focus, and this is guaranteed by our 9-Series. They provide great power, excellent performance, driving comfort and reliability.

MAXIMUM PRODUCTIVITY

Increased productivity

Excellent visibility

Pre-height selector: 64 different mast heights (optional)

SAFETY

Guardian Stability System

High capacity

Mast stability

Curve speed control

Auto-tilt leveling (optional)

Side-shift auto-centering function (optional)

Strong electro-magnetic service brake






OPTIMAL ERGONOMICS

Roof top glass (optional) Mast laser indicator (optional) Fork camera (optional) Fingertip (standard) or joystick (optional) Maximum operator comfort

RELIABILITY & SERVICEABILITY

Worldwide service network Easy maintenance Genuine Parts Vulkollan wheels


Maximum Productivity



The design process has had the operator in mind, giving excellent visibility of the fork tips.



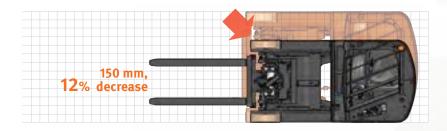
Through the overhead guard



Through the mast



Beside the mast





NEW

Narrower width and shorter length compared with BR14/16JW-7 reduce turning radius.

360° Steering

Ť

2

The driver can choose between 180° or 360° steering to suit his individual operating conditions.Each type of steering has its own strength. 360° steering system is less strenuous on arms, wrists and shoulders, with the ability to change direction without speed reduction, providing excellent manoeuvrability in tight spaces.



image can include optional equipment

35



E

High capacity

Smart sensor control provides greater stability. The reach truck has a residual capacity of 1t at 13m mast height*.

* BR25JW-9 chassis

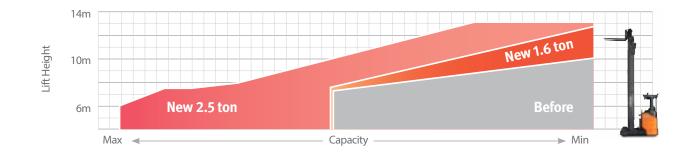
Mast stability

An expert task force comprising of a Structure Engineer, Hydraulic Engineer, Electric Control Engineer and Vibration Engineer has helped to develop a truck that is even safer and quicker to operate. Oscillation comes to a stop 40% faster than before.

NEV



* comparison with 7-Series



Guardian Stability System control

E

Doosan GSS (Guardian Stability System) will protect you from unexpected operation mistakes. Smart control alerts you of any danger and reduces speed automatically.



Optimal Ergonomics





Fork camera



Fingertip

Laser indicator

Extended Options

Optimize operation through roof top glass, laser indicator, fingertip control, joystick and fork camera. The fingertip console is adjustable in height and can be tilted forwards and backwards.

Convenient location for key features

Most important functions such as the side-shift auto-centering function and the pre-height selector are positioned in close proximity to the joystick/ fingertip. The power jacks next to the display are convenient for connecting devices such as scanners. We have supplied a built-in USB pot which can be used to charge a mobile phone.



New line-up

Narrow and heavy type added to the line up. Reinforced STD model.

BR14/16J-9 Narrow type

BR14/16JW-9

Standard type

BR20/25JW-9

Heavy type



NEW New Not available for BR14/16J-9 Roof top glass













9-Series Electric Reach Truck _ 1.4 to 2.5 tonne Serie

image can include optic

X

Maximum operator comfort

The interior architecture is built around users providing large and variable storage space. The ergonomic design provides better operational comfort.

Excellent reliability & great serviceability

Worldwide service network



Doosan provides high-quality support, relying on its extensive dealer network. No matter where you are located, highly-skilled professionals are always ready to help you, guaranteeing maximum uptime.

Doosan Genuine Parts

The parts warehouse, supplies high quality Doosan parts to your local dealer.

NEW

The new reach trucks provide excellent access to main components.



Easy maintenance



LIFTING YOUR DREAMS





Main Specifications

			BR14J-9			BR16J-9	
Load capacity/rated load	kg	315 Ah	465 Ah	620 Ah	315 Ah	465 Ah	620 Ah
Load centre distance	mm	210.5	210.5	145.5	226	226	161
Wheelbase	mm	1,390		1,410			
Aisle width for pallets 1,000 X 1,200 wide	mm	2,808	2,808	2,860	2,815	2,815	2,867
Aisle width for pallets 1,000 X 1,200 long	mm	2,925	2,925	2,983	2,931	2,931	2,989
Aisle width for pallets 800 X 1,200 wide	mm	2,657	2,657	2,704	2,666	2,666	2,713
Aisle width for pallets 800 X 1,200 long	vidth for pallets 800 X 1,200 long mm 2,883 2,883 2,944		2,944	2,889	2,889	2,949	
Turning radius	mm		1,616			1,636	
Travel speed, loaded / unloaded	km/h	14/14		14/14			
Lift speed, loaded / unloaded	mm/s	420/600		420/600			
Lowering speed, loaded / unloaded	mm/s	550/550		550/550			
Maximum gradeability, loaded / unloaded, 5 minute rating	%	10/15		10/15			
Battery voltage/nominal capacity K5	V/Ah	48/315	48/465	48/620	48/315	48/465	48/620

Standard Features and Optional Extras

SAFETY	BR14J-9 BR16J-9	BR14JW-9 BR16JW-9	BR20JW-9 BR25JW-9
Guardian Stability System			
Emergency stop switch			
Strong electromagnetic service brake			
Load wheel brake			
Battery cover			
Flashing strobe light			
Back-up alarm			
Panoramic mirror			
Side shift centering function			
Height pre-selector			
Safety light			
Load/drive wheel cover			

ERGONOMICS	BR14J-9 BR16J-9	BR14JW-9 BR16JW-9	BR20JW-9 BR25JW-9
Premium Grammer suspension seat			
Fingertip controls			
Adjustable steering wheel			
Large entry grip & step			
Joystick			
Roof top glass			
Fork laser indicator			

* Remark : This list is based on factory data. Standard or optional can vary for specific countries.

	BR14JW-9)		BR16JW-9)	BR20JW-9		BR25JW-9			
420 Ah	560 Ah	700 Ah	420 Ah	560 Ah	700 Ah	700 Ah	775 Ah	930 Ah	700 Ah	775 Ah	930 Ah
287.5	222.5	152.5	307.5	242.5	172.5	197.5	140.5	140.5	317.5	242.5	242.5
	1,410			1,430			1,520			1,640	
2,771	2,822	2,878	2,776	2,826	2,882	2,960	3,006	3,006	2,987	3,044	3,044
2,881	2,938	3,001	2,883	2,940	3,003	3,078	3,130	3,130	3,092	3,158	3,158
2,629	2,673	2,723	2,636	2,679	2,728	2,808	2,850	2,850	2,048	2,897	2,897
2,836	2,896	2,961	2,838	2,898	2,963	3,037	3,090	3,090	3,047	3,116	3,116
	1,640		1,660		1,758		1,878				
	14/14			14/14		14/14		14/14			
	420/600			420/600		370/650		370/650			
	550/550		550/550		550/550		550/550				
	10/15			10/15		7/11			7/11		
48/420	48/560	48/700	48/420	48/560	48/700	48/700	48/775	48/930	48/700	48/775	48/930

PRODUCTIVITY	BR14J-9 BR16J-9	BR14JW-9 BR16JW-9	BR20JW-9 BR25JW-9
Pin Code Start			
Microporcessor Control Panel (Curtis Controller)			
Cold storage lubricant -20℃			
Hydraulic weight scale			
Fork camera			

RELIABILITY & SERVICEABILITY	BR14J-9 BR16J-9	BR14JW-9 BR16JW-9	BR20JW-9 BR25JW-9
Robust frame & overhead guard structure			
Thermal control system protector			
Hour meter			





- Production Subsidiary
- Sales Subsidiary
- A Parts Depot Center

BR14JW-9 V1 (September 2021)



Doosan Industrial Vehicle Europe UK 12 Kilvey Road Brackmills Industrial Estate Northampton, NN4 7BQ

Tel.: 01604 825600 Website: doosanflt.com Authorised Dealer